# **CYBERCELL**

Size options: 4m diameter to 40m diameter The best selling size is 6m diameter

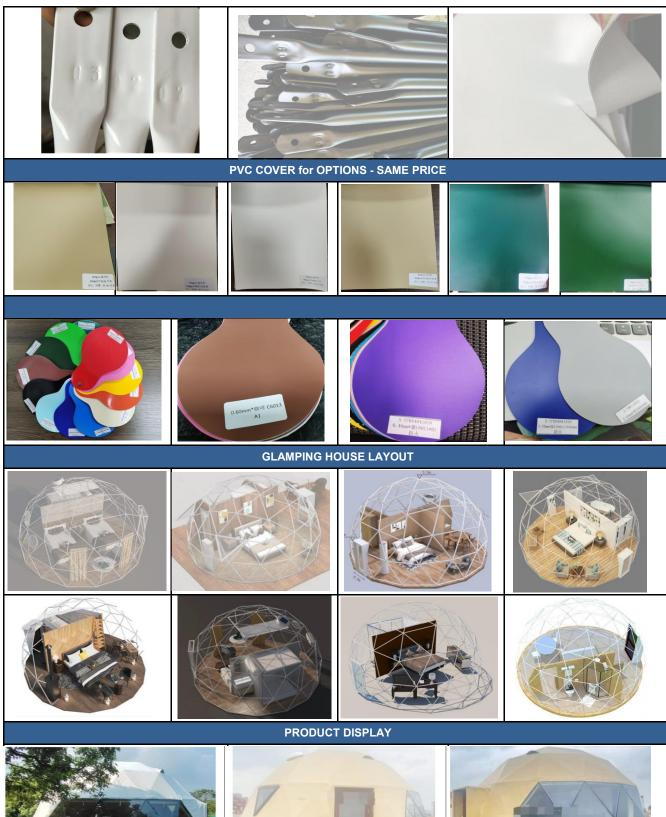


#### Specification for 6m dome

- 1, Φ6m, 3.5m middle height, 28.26m² floor area Πr²
- 2, Framework: 26\*1.5mm hot galvanized steel bars with white polish
- 3, White PVC cover, 850g/ sqm, black-out, waterproof, UV resistant, fire / flame retardant, other colors for options
- 4, Front viewing window, 950g/sqm transparent PVC fabric, waterproof or glass clear part 5, Bolts / nuts and washers
- 6, Bases and self-tapping bolts to mount the dome on the wooden deck or expansion screws for fixing the dome on the concrete ground
- 7, Ropes for fixing the PVC cover to the framework of dome tent
- 8, It can fit a queen size bed or two single beds + 1.9M dry wet separation bathroom + air conditioner + fireplace

Bar size: All the bar can be enlarged and thickened, eg: 26\*1.5mm can be done 26\*2mm/ 32\*1.5mm/ 32\*2mm or so


		ACCESSORIE	S for OPTIONS		
Glass clear part	Removable PVC clear part	Glass skylight	PVC Skylight	Triangular window	Top ventilation
				V	
Skylight blind	Round Glass window	Triangular glass window	Normal cotton insulation	Foil insulation	flame retardant cotton with canvas insulation
Big washers	Aluminum Layer	Door canopy	Key lock door	Electronic lock door	Extend door frame
-	11111111				
Normal door frame	Normal Solar Fan	Remote solar fan	Curtain	Package	J-hook
Stove	Stove jack	Bathroom	Jacuzzi	Round plate	Base
					<b>A</b>
Indoor flooring	Foam board	Deck	Floor for deck	Partition	
BARS				WHITE PVC COVER	















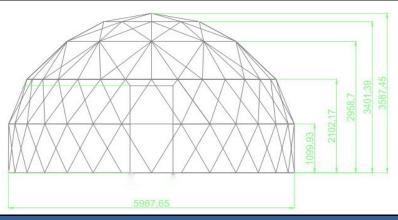


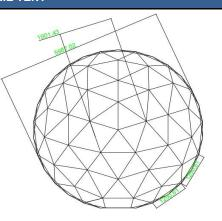






## **DIMENSION DRAWINGS for 6m DIAMETER DOME TENT**





## **GROUND OPTIONS- the BEST is WOODEN DECK**







WOODEN DECK







#### **CONCRETE GROUND or GRASS LAND**







#### **DETACHABLE STEEL PLATFORM with FLOORING**







## **GLASS DOME**

HONEYCOMB STYLE / Polygon Shaped GLASS DOME Size options: 4m diameter to 13i
The best selling size is 6m diameter



- 1, Φ4m, 2.8m middle height, 12m² floor area 2, Φ5m, 3m middle height, 20m² floor area 3, Φ6m, 3.5m middle height, 28m² floor area 4, Φ7m, 3.5m middle height, 38m² floor area
- 5, Wall: single layer or double layered tempered glass with surface coating 6, Framework: Aluminum alloy frame T6063-T5 with white or black polish 7, One glass window, tempered glass with aluminum alloy frame
  - 8, Electronic lock clear single leaf glass door, with password / card and key lock 9, With one unit remote control solar exhaust fan 10, With bolts and nuts
  - 11, Installation tools with bolt fasteners, double-sided stickers, textured paper, wrench, glue, gun, scraper, fixture and hole plug, silicone structural sealant for fixing the glass

#### **ACCESSORIES for OPTIONS**

Glass window Glass door Curtain Insulation Solar fa
---











13m diameter is the biggest size for polygon shaped glass dome, the options of middle height are: 5.3m / 6.1m / 7.25m and 8.3m







**INSIDE DISPLAY** 













## HONEYCOMB STYLE OVAL GLASS DOME

#### PRODUCT DISPLAY

For the oval glass dome, normal sizs are:  $5\times8m$  /  $5\times9m$  /  $5\times10m$  /  $5\times12m$  /  $6\times8m$  /  $6\times9m$  /  $6\times10m$  /  $6\times12m$ 







#### **OVAL GLASS DOME**







## TRIANGULAR STYLE GLASS DOME Size options: 4m diameter to 30m diameter The best selling size is 6m diameter




1,  $\Phi6m,\,3.5m$  middle height,  $28\,\text{m}^2\,$  floor area 2, Wall: Double layered tempered glass with surface coating

- 3, Framework: Aluminum alloy frame T6063-T5 with white or black polish 4, One glass window, tempered glass with aluminum alloy frame
- 5, Electronic lock clear single leaf glass door, with password / card and key lock 6, With one unit remote control solar exhaust fan 7, With bolts and nuts
- 8, Installation tools with bolt fasteners, double-sided stickers, textured paper, wrench, glue, gun, scraper, fixture and hole plug, silicone structural sealant for fixing the glass

#### PRODUCT DISPLAY





#### **PC DOME**

Size options: 3.5m diameter / 3.8m diameter / 4.5m diameter / 5.5m diameter / 3.8+2.7m one



#### Specification for 3.8m PC dome

- 1, Size: Φ3.8m, 2.65 m middle height
- 2, Main material: UV resistant coating PC polycarbonate board, 3mm thickness, r 50 µ, 98.7% UV insulation 3, Aluminum alloy base: High strength 6063-T5 aviation aluminum, surface oxidation treatment, corrosion resistance, wear resistance
  - 4, Door: 1 pc of electronic lock door, with 2 keys and 3 electronic cards, die cast aluminum, matte black baking paint 5, Windows: 2 pcs of PC plate windows
- 6, Installation accessories: aluminum alloy connectors, connecting bolts, structural adhesive etc; 7, Ventilation: one exhaust fan
- 8, Atmosphere lights: with power supply (305W with 400W-220V power supply) / a controller and 8 waterproof light strips on the side, quick installation buckle design, convenient for installation and maintenance
  - 9, Bedroom sunshade system: with PC wall bracket, stainless steel fixing parts + side wall curtain and roof curtain

#### **PRODUCT DISPLAY**















#### **INSIDE DISPLAY**













#### **SHELL TENT**

Standard Size options:  $5\times8m$  /  $7\times12m$  The best selling size is  $5\times8m$ 

Specification for 5×8m shell tent

- 1, Framework: hot galvanized steel bars
- 2, Cover: White PVC fabric, 850g/ sqm, waterproof, UV resistant, fire / flame retardant 3, Hot galvanized steel bolts / nuts and washers
- 4, Bases and self-tapping bolts to mount the dome on the wooden deck 5, Ropes for fixing the PVC cover on the bottom of framework 6, Front glass wall + one unit single leaf glass door + one glass window, tempered glass and aluminium alloy frame 7, cotton insulation, both good for hot and cold weather

#### **PRODUCT DISPLAY**















#### **INSIDE DISPLAY**









